

TechData

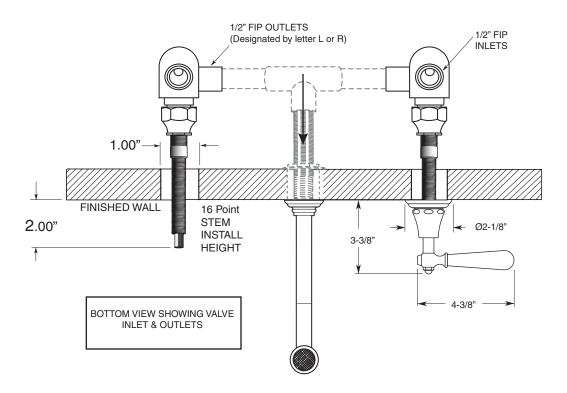
Specifications

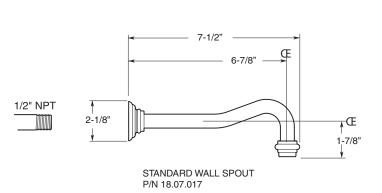
Series 350

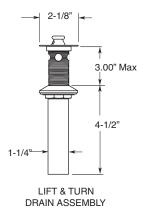
Wall/Vessel Lav Set Loire Handle 1.355607S (1.355607ST - Trim Only)

FEATURES:

- · All brass construction
- · Independent corner valves
- Includes lift & turn drain assembly with overflow: P/N 18.11.042
- Extended wall vessel spout, 10-1/2" long, available P/N: 18.07.018
- 1/4-turn ceramic disc valve cartridge.
- Available in all finishes. Warranty varies according to finish selection.
- Certified to meet or exceed the following codes and standards: ASME A112.18.1/CSAB 125.1-2011







Note: Measurements are subject to change or cancellation. No responsibility is assumed for use of superseded or voided pages.