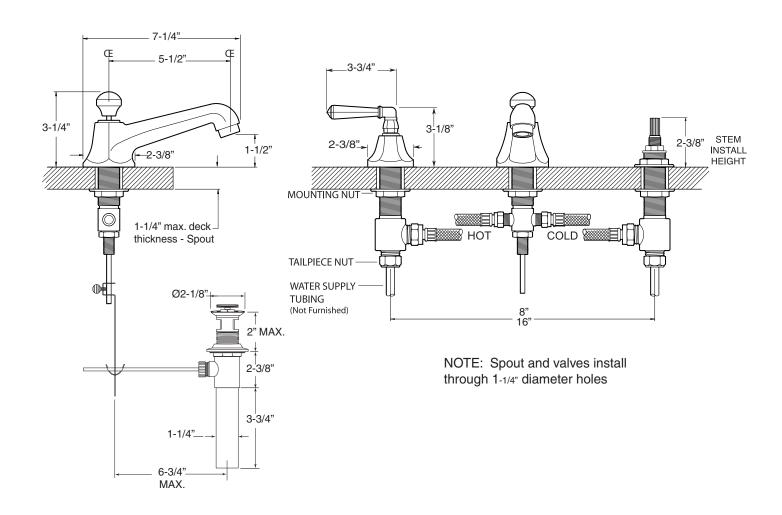


FEATURES:

- All brass construction. Flexible hoses designed to be installed on 8" to 16" centers. Includes pop-upstyle drain assembly.
- · Lever style handles with setscrew attachment.
- 1/4-turn ceramic disc valve cartridge.
- Available in all finishes. Warranty varies according to finish selection.
- Standard aerator is limited to 1.5 gpm.
- Certified to meet or exceed the following codes and standards: ASME A112.18.1/CSAB 125.1-2011

TechData SPECIFICATIONS Series 300

1.301008 Windham Widespread Lavatory Set



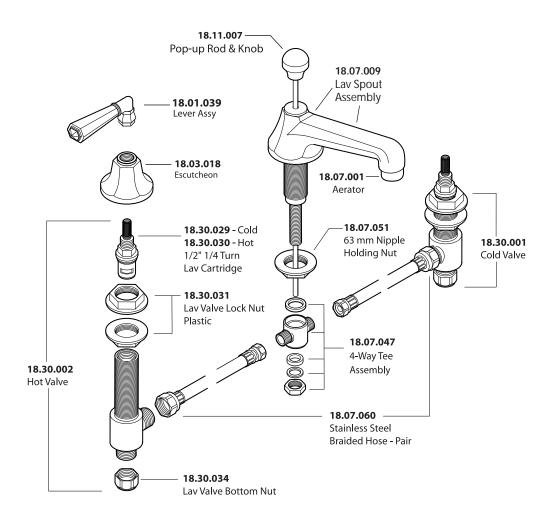
Note: Measurements are subject to change or cancellation. No responsibility is assumed for use of superseded or voided pages.

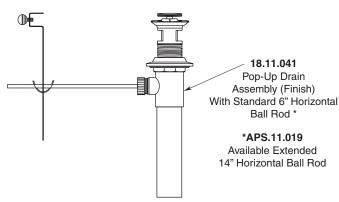


Parts List

Series 300

Windham Widespread Lavatory Set





American Faucet & Coatings Corporation.