

## **TechData**

## Specifications

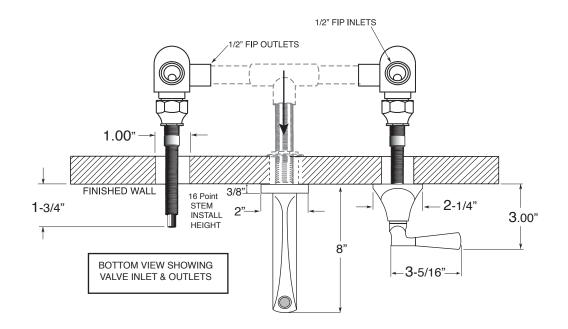
## Series 1900

Wall/Vessel Lavatory Set Harlow Handle 1.196007

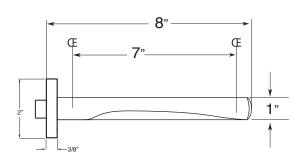
(1.196007T - Trim Only)

## **FEATURES:**

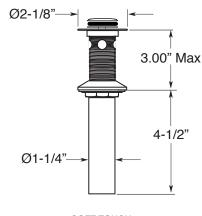
- · All brass construction,
- · Independent corner valves
- · Includes soft touch drain w/overflow P/N 18.11.052
- 1/4-turn ceramic disc valve cartridge.
- · Available in all finishes.
- · Warranty varies according to finish selection.
- Certified to meet or exceed the following codes and standards:
  ASME A112.18.1 and CSA B125







STANDARD WALL SPOUT



SOFT TOUCH DRAIN ASSEMBLY P/N: 18.11.052

Note: Measurements are subject to change or cancellation. No responsibility is assumed for use of superseded or voided pages.