

FEATURES:

Cast brass construction

SIDE VIEW - INSTALLED

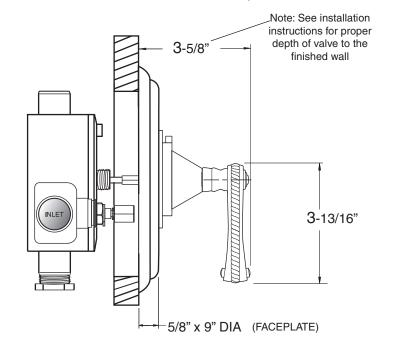
- Thermostatic valve cartridge with cover plate: 18.30.147
- Thermostatic reverse cartridge with cover plate: 18.30.161
- 14.28 GPM @ 56 PSI top exit & 11.10 GPM bottom exit
- Meets: ASME A112.18.1-2005/CSAB125.1-2005

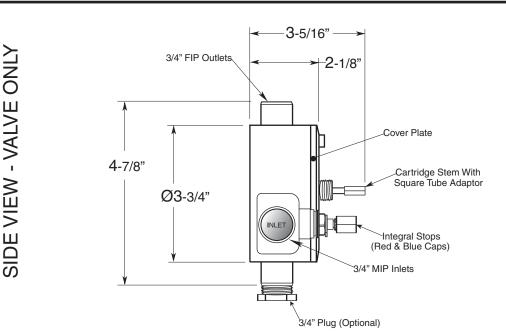
NOTE: Separate shut offs required to operate system.

_____TechData SPECIFICATIONS 3/4" Thermostatic with Integral Stops Valve & Trim

1.000597D Charlotte Elite Handle

(1.000597DT Trim Only)





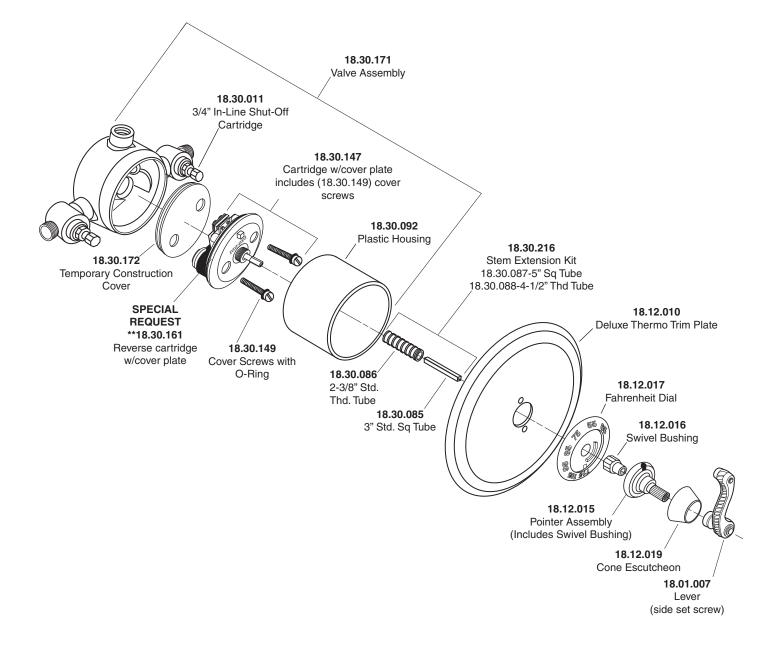
Note: Measurements are subject to change or cancellation. No responsibility is assumed for use of superseded or voided pages.



Parts List Charlotte Elite

3/4" Thermostatic with Integral Stops

NOTE: Separate shut-offs required to operate system



American Faucet & Coatings Corporation.