

FEATURES:

- · Cast brass construction
- Thermostatic valve cartridge with cover plate: 18.30.147
- Thermostatic reverse cartridge with cover plate: 18.30.161
- 14.28 GPM @ 56 PSI top exit & 11.10 GPM bottom exit
- Meets: ASME A112.18.1/CSA B125.1-2011

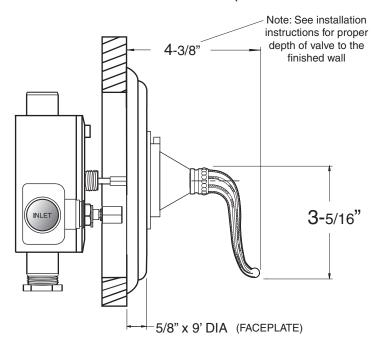
NOTE: Separate shut offs required to operate system.

__ TechData
SPECIFICATIONS
3/4" Thermostatic
with Integral Stops

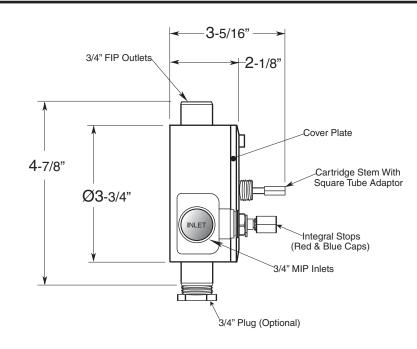
Valve & Trim 1.000297D Jefferson Elite II Handle

(1.000297DT Trim Only)

SIDE VIEW - INSTALLED



SIDE VIEW - VALVE ONLY



Note: Measurements are subject to change or cancellation. No responsibility is assumed for use of superseded or voided pages.

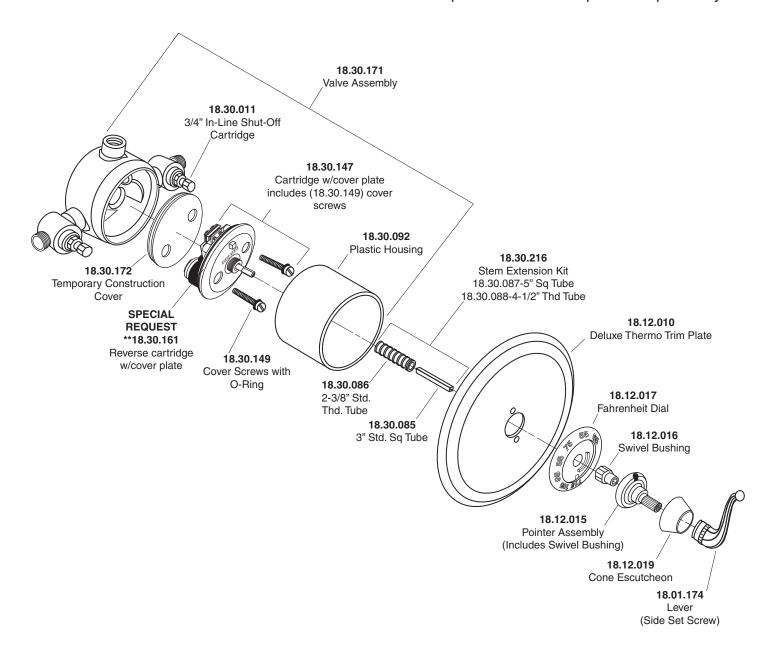


Parts List

Jefferson Elite II

3/4" Thermostatic with Integral Stops

NOTE: Separate shut-offs required to operate system



American Faucet & Coatings Corporation.