



WAVE 3-Hole Wall Mounted Built-In Bathtub Filler with Lever Handles

ROHL Modern Bath

WA721L

FEATURES

- 3-hole wall mounted valves and spout
- Lever handles only
- 3 x 1 3/8" hole cutouts
- Ceramic disc valves, 1/4-turn
- Spout and valve housing made of solid brass
- 3/4" sidevalves
- 8 3/4" to 9 11/32" spout reach
- Polished Nickel not available

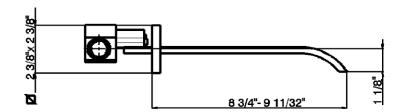
• Spout connection and rough for wall valves are an integrated assembly. Do not set finished wall until the rough assembly is installed **COLORS/FINISHES**

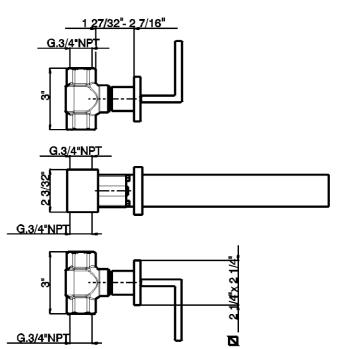
- Polished Chrome
- Satin Nickel

WARRANTY

• Limited Lifetime

www.rohlhome.com



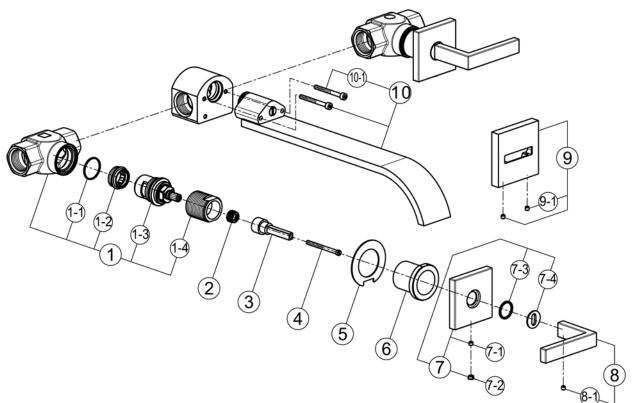


Consult your local ROHL showroom for additional information and specifications. For complete warranty details and a list of showrooms, go to www.rohlhome.com.



www.rohlhome.com

WA721L Spare Parts



POS.	Description	Code
1	Concealed stop cock 3/4" for hot water	ZZ 94945 0
1	Concealed stop cock 3/4" for cold water	ZA 10331 3
1-1	Gasket copper	ZZ 92657 0
1-2	Seat 3/4"	ZZ 92659 0
1-3	Ceramic headvalve 3/4" left 90° (for hot water)	ZZ 94252 0
1-3	Ceramic headvalve 3/4" right 90° (for cold water)	ZZ 93665 0
1-4	Reduction for escutcheon	ZZ 92682 0
2	Complete broached reduction piece	ZZ 93330 0
3	Extension for headvalve	ZZ 94739 0
4	Screw M.4x45	ZZ 94733 0
5	Shaped gasket	ZZ 94742 0
6	Holder	ZZ94743 0
7	Escutcheon	ZZ 94703 0
7-1	Screw stainless steel M.4x4	ZZ 93328 0
7-2	Hole covering cap	ZZ 93371 0
7-3	Plastic ring	ZZ 94704 0
7-4	Hole covering plate	ZZ 94705 0
8	Handle "WA" for hot water	ZZ 94710 0
8-1	Screw stainless steel M.4x4	ZZ 93328 0
8	Handle "WA" for cold water	ZZ 94706 0
8-1	Screw stainless steel M.4x4	ZZ 93328 0
9	Escutcheon for built-in spout	ZZ 94946 0
9-1	Screw stainless steel M.4x4	ZZ 93328 0
10	Spout	ZZ 94947 0
10-1	Screw M.4x40	ZZ 94937 0