

# **Petopia**

A fully customizable tub for the member of the family that is too often overlooked. The Petopia Pet Spa can be made with all the collar bells and dog whistles available on any other tub.

#### Available Sizes:

60"L x 40"W x 30"D 60 Gallons



Petopia

# Acrylic Tub – construction features

**Acrylic** models finished in 1/8" thick layer of deep lustrous acrylic.

Extra thick reinforced fiberglass.

**Pre-wired** pump on pump platform (standard pump location only)

**Integral E-Z** Level platform facilitates installation.

Non-skid bottom.

#### **PVC Systems – include:**

**4 Fully** directional adjustable PVC jets **Anti-vortex** safety suction.

Color matched system trim

HydrOzone ozone sanitation system

Rigid PVC piping

Self draining pump and system

**Soft Touch** electronic on/off control with 30-min. integral timer

2.25 HP Single Speed Pump

Cable waste & overflow

#### **Hydro Systems – Options:**

**Available** as Tub only, Thermal Air, Whirlpool or Combo

Microban Antibacterial Protection

Extra High Density Fiberglass

**Custom** jet and pump locations

Plated Metallic finish

Additional directional Jets

Swirling, Rotating, or Jumbo Jets

Micro Therapy Jet

Integral Waste & Overflow

**1.5 HP** Variable Speed Pump (digital temperature display optional)

Electronic low water protection

In-line Heater

**Chromatherapy-LED** Lighting System

Chromatherapy-LED Mini Spotlights

**Mood Light** 

**Hydro Coat** 

Hydro Express quick ship

## **Approvals & Listings**

Commonwealth of Massachusetts UPC & USPC - US & Canada













# Petopia



#### AS SHOWN:

Tub only

### ALSO AVAILABLE:

Soaking Tub Only, Whirlpool, Thermal Air, Combo

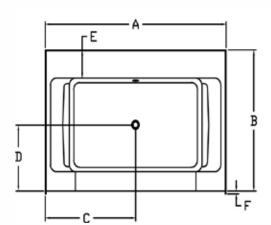


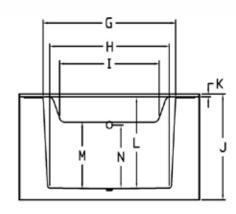
Pump motor

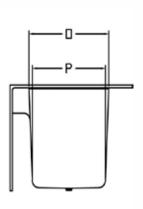
Jets

➡ Anti-vortex suction

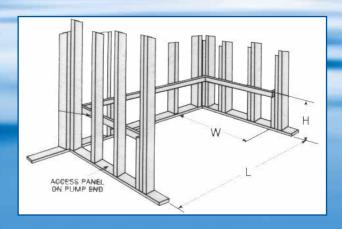
Overflow location







Model	AC	Α	В	С	D	Е	F	G	Н	-1	J	K	L	М	N	0	Р	Jets	Pump	Wat.Cap.
6040	/	60"	40"	30"	18¾"	8"	3/4"	44"	41"	33"	30"	3/4"	26"	18¾"	18"	26½"	24"	4	2.25	60 gal.
Amps	Volts		Bre	aker	Dedicated Service															
13.5	120		20 a	amp						GFCI Protected										



	3 Wall Enclosure									
Model	(L)ength	(W)idth	(H)eight Finish							
6040	60	40"	29¼"							

Disclaimer: Certain options or altering the pump/blower location may cause the pump/blower to extend beyond the tub decking.
For cutout dimensions wait for unit to arrive.
All specifications subject to change without notice.