

## Wall-mounted basin spout without pop-up waste

13 805 811



- 190 mm projection
- fixed spout
- rectangular, air-enriched flow
- hole diameter 37 mm
- 1/2" connection
- max. flow 4.5 l/min
- lead-free
- This product can help a building to meet requirements of Green Building Rating Systems, e.g. LEED®, BREEAM®, DGNB, WELL

Chrome	13 805 811-00
Brushed Platinum	13 805 811-06
Dark Chrome	13 805 811-19
Brushed Durabrass (23kt Gold)	13 805 811-28
Platinum / Brushed Platinum	13 805 811-36
Durabrass / Brushed Durabrass (23kt Gold)	13 805 811-38
Brushed Dark Platinum	13 805 811-99

### Required miscellaneous

Concealed adapter

35 080 970-90 0010

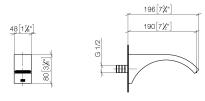




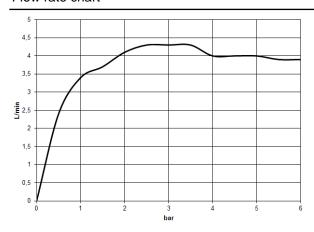
# Wall-mounted basin spout without pop-up waste

13 805 811

mm [inches]



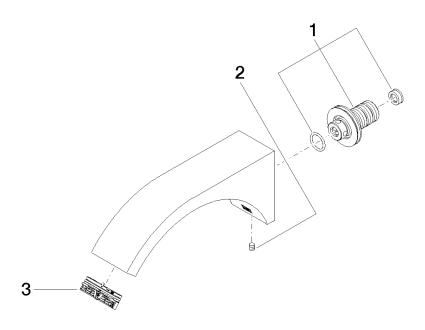
### Flow rate chart





# Wall-mounted basin spout without pop-up waste

13 805 811



# Spare parts list

No.	Item Number	Name	Quantity used	Delivery time
1	90 24 03 108 01 90	nipple set	1	2
2	04 31 11 004 00 90	pin	1	2
3	90 29 03 121 00 90	aerator	1	2