

Wall-mounted basin spout without pop-up waste

13 800 811



- 160 mm projection
- fixed spout
- rectangular, air-enriched flow
- hole diameter 37 mm
- 1/2" connection
- max. flow 4.5 l/min
- lead-free
- This product can help a building to meet requirements of Green Building Rating Systems, e.g. LEED®, BREEAM®, DGNB, WELL

| Chrome | 13 800 811-00 |
|---|---------------|
| Brushed Platinum | 13 800 811-06 |
| Dark Chrome | 13 800 811-19 |
| Brushed Durabrass (23kt Gold) | 13 800 811-28 |
| Platinum / Brushed Platinum | 13 800 811-36 |
| Durabrass / Brushed Durabrass (23kt Gold) | 13 800 811-38 |
| Brushed Dark Platinum | 13 800 811-99 |

Required miscellaneous

Concealed adapter

35 080 970-90 0010

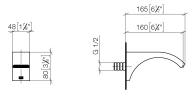




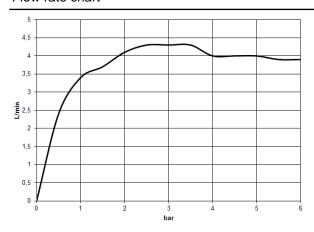
Wall-mounted basin spout without pop-up waste

13 800 811

mm [inches]



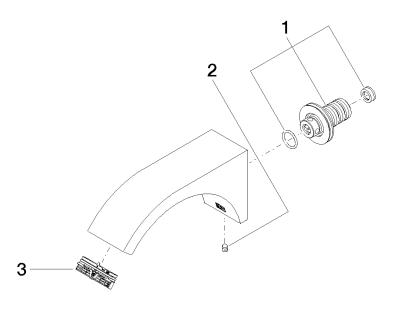
Flow rate chart





Wall-mounted basin spout without pop-up waste

13 800 811



Spare parts list

| No. | Item Number | Name | Quantity used | Delivery time |
|-----|--------------------|------------|---------------|---------------|
| 1 | 90 24 03 108 01 90 | nipple set | 1 | 2 |
| 2 | 04 31 11 004 00 90 | pin | 1 | 2 |
| 3 | 90 29 03 121 00 90 | aerator | 1 | 2 |